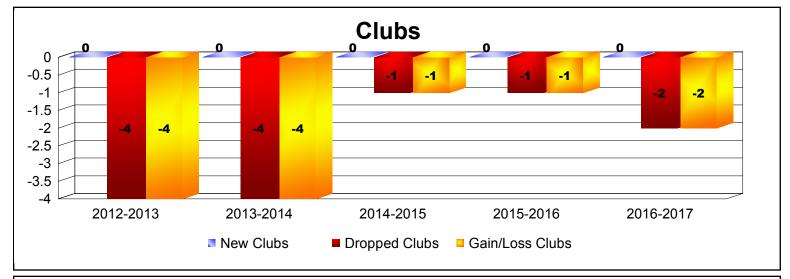
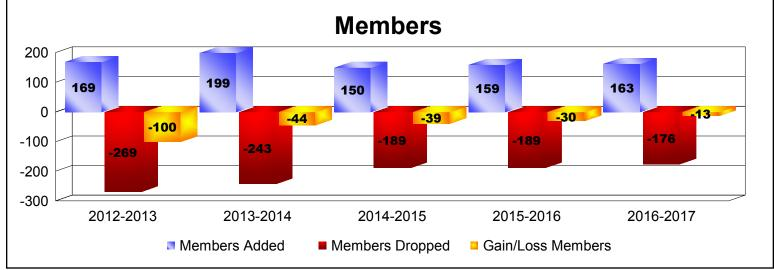
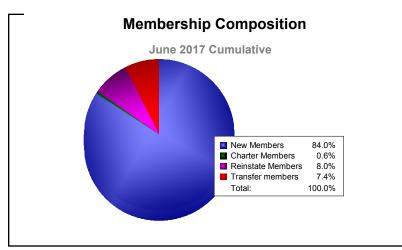
District 33 S

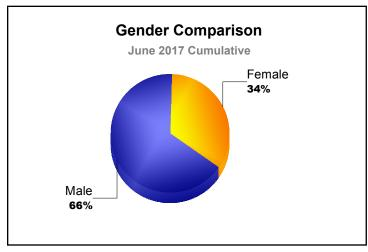
As of June 2017 Cumulative

Year	New Clubs	Dropped Clubs	Gain/ Loss Clubs	New Members	Charter Members	Reinstate Members	Transfer Members	Total Member Added	Total Members Dropped	Gain/ Loss Members
2012-2013	0	-4	-4	143	1	13	12	169	-269	-100
2013-2014	0	-4	-4	153	11	5	30	199	-243	-44
2014-2015	0	-1	-1	137	1	4	8	150	-189	-39
2015-2016	0	-1	-1	141	1	8	9	159	-189	-30
2016-2017	0	-2	-2	137	1	13	12	163	-176	-13
Average	0	-2	-2	142	3	9	14	168	-213	-45









MBR0065 Page 1 of 1 7/21/2017 12:48:49PM